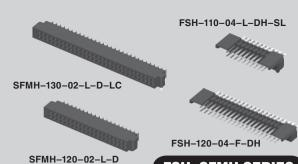


FSH-120-04-F-RA-SL



FSH, SFMH SERIES

(1,27 mm) .050"

HIGH RELIABLE HORIZONTAL SMT

Mates with:
FTSH, FSH

SPECIFICATIONS

For complete specifications
see www.samtec.com?ESH or

www.samtec.com?SFMH

FSH Mates with:

FSH

SFMH

Insulator Material:
Black Liquid Crystal Polymer
Terminal Material:
Phosphor Bronze
Plating:
Sn or Au over
50µ" (1,27 µm) Ni
Current Rating (FSH/SFMH):
2.6 A per pin
(1 pin powered per row)
Operating Temp Range:
-55°C to +125°C
RoHS Compliant:
Yes

Processing: Lead-Free Solderable: Yes SMT Lead Coplanarity: (0.15 mm) .006" max

Same as FSH except:

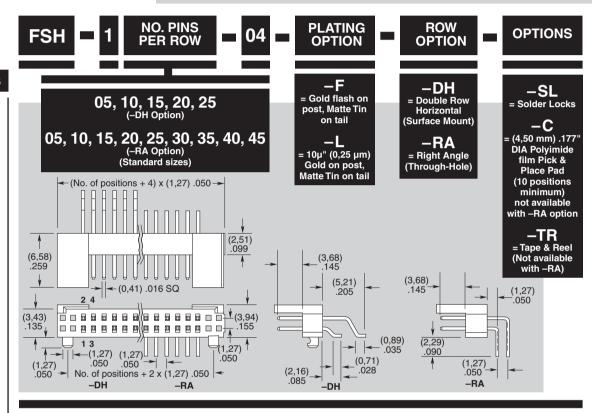
SFMH

Plating: Au over $50\mu^u$ (1,27 μm) Ni Contact Resistance: $15 \, \text{m}\Omega$ Insertion Depth: (3,35 mm) .132" to (4,57 mm) .180" Insertion Force: 2.5 oz (0,69 N) average Withdrawal Force: 2.0 oz (0,56 N) average SMT Lead Coplanarity: (0,10 mm) .004" max

RECOGNITIONS

For complete scope of recognitions see www.samtec.com/quality





02

(1,65)

.065

(2,03)

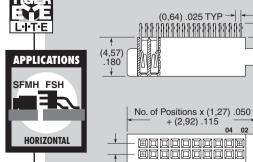
(3,43)

05, 10, 15, 20, 25, 30, 35, 40, 45, 50

No. of Positions x
(1,27) .050 + (1,65) .065

NO. PINS

PER ROW



SFMH

(0,41) .016 -- (1,50) -WT

= 10µ" (0,25 µm)

Gold on contact,

Gold flash on tail

OPTION

-WT = Weld Tab (Not available with 35, 40, 45, 50 positions)

OPTION

–LC

= Locking

Clip

(Manual

placement

required)

-TR = Tape & Reel

(1,41) .056 DIA - | -.040

Note: Some sizes, styles and options are non-standard, non-returnable.