

# FINE PITCH SELF MATING CONNECTORS

(0.50 mm) .0197" PITCH

### **FEATURES & BENEFITS**

• Ten stack height options from 5.00 mm to 12.00 mm

• 0.50 mm, 0.635 mm or 0.80 mm pitches

• Audible click when mated

Mating and unmating forces approximately
 4-6x greater than typical micro pitch connectors


Self-mating system reduces inventory cost


• Parallel, perpendicular and coplanar systems


• Shield option

Lubricated option

# ACTUAL SIZE SHOWN SLIM BODY DESIGNS (40 total positions each) 5.00 4.60 0F0Z LSEM







#### **KEY SPECIFICATIONS**

INSULATOR MATERIAL	CONTACT MATERIAL	PLATING	OPERATING TEMP RANGE	CURRENT RATING	SMT COPLANARITY	LEAD-FREE SOLDERABLE
Black LCP	Phosophor Bronze	Au or Sn over 50 μ" (1.27 μm) Ni	-55 °C to +125 °C	LSHM: 2.0 A per pin LSS: 1.7 A per pin LSEM: 1.8 A per pin	(0.10 mm) .004" max	Yes







#### (0.635 mm) .025" PITCH • RUGGED HERMAPHRODITIC CONNECTORS

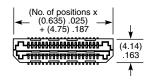


10, 20, 30, 40, 50



LEAD STYLE	A	В
-01	(4.45) .1752	(1.59) .0628
-02	(7.45) .2933	(4.59) .1808
-03	(5.45) .2146	(2.59) .1021

Specify LEAD = Gold flash STYLE on contact. Matte Tin on tail from chart =10 µ" (0.25 µm) Gold on contact, Matte Tin on tail







**-K** = (3.50 mm) .138" DIA Polyimide film Pick & Place Pad

-TR = Tape & Reel

-FR = Full Reel Tape & Reel (must order maximum quantity per reel; contact Samtec for quantity breaks)

LEAD STYLE	MATED HEIGHT *
-01 & -01	(6.00) .236
-01 & -03	(7.00) .276
-03 & -03	(8.00) .315
-01 & -02	(9.00) .354
-02 & -03	(10.00) .394
-02 & -02	(12.00) .472

\*Processing conditions will affect mated height.

## (0.80 mm) .0315" PITCH • RUGGED HERMAPHRODITIC CONNECTORS



20, 30, 40, 50

Specify **LEAD STYLE** from chart

-F= Gold flash on contact, Matte Tin on tail

=10 μ" (0.25 μm) Gold on contact, Matte Tin on tail

-DV = Vertical

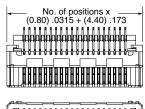
-DH = Right-angle (Lead style -01 only)

-K = (3.50 mm) .138" DIA Polyimide film Pick & Place Pad

-TR = Tape & Reel

-FR = Full Reel Tape & Reel (must order maximum quantity per reel; contact Samtec for quantity breaks)



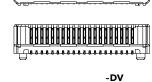


Note: Some lengths, styles and options are non-standard, non-returnable.

-DH

-	(7.80) .30	7 ← ↓
		(5.13)

STYLE	A	В
-01 (-DH only)	N/A	NA
-03.0	(4.45) .175	(1.50) .059
-04.0	(5.45) .215	(2.50) .098
-06.0	(7.45) .293	(4.50) .177



No. of positions x \_\_\_\_ (0.80) .0315 + (4.40) .173 <del>/~8989888888888888</del> 

LEAD STYLE	MATED HEIGHT *
-03.0 & -03.0	(6.00) .236
-03.0 & -04.0	(7.00) .276
-04.0 & -04.0	(8.00) .315
-03.0 & -06.0	(9.00) .354
-04.0 & -06.0	(10.00) .394
-06.0 & -06.0	(12.00) .472

<sup>\*</sup>Processing conditions will affect mated height.