DO NOT SCALE FROM THIS PRINT

ITEM NO.

1

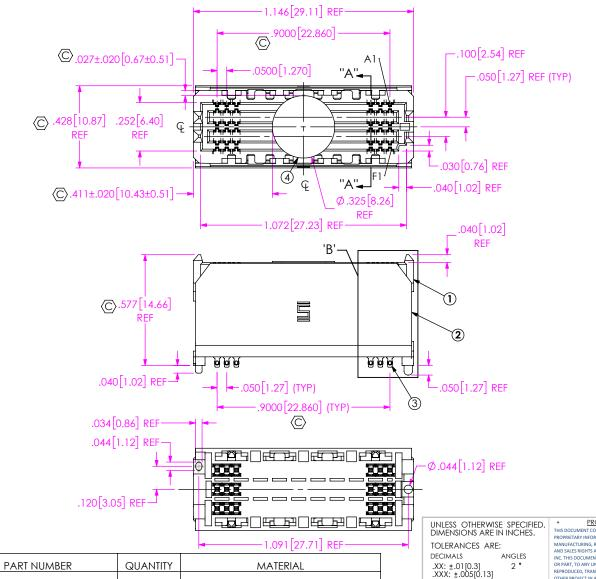
2

3

- 1. VITA 88, -19 POSITION WITH -11.0 BODY HEIGHT IS NOT AVAILABLE AS STANDARD.
- 2. © REPRESENTS A CRITICAL DIMENSION.
- 3. MINIMUM PUSHOUT FORCE: .50 LBS
- 4. DIMENSION MUST BE MEASURED USING INSPECTION FIXTURE AT-1817-836-2. USE CO-AU-WI-2003-M FOR PROCESS.
- 5. MEASURED FIRST & LAST POSITIONS ONLY, ALL ROWS.
- 6. PARTS TO BE PACKAGED IN TAPE & REEL

ATTACH LABEL "SEAX-0001" TO EACH TAPE & REEL PACKAGE.

- 7. ORDERS WILL BE PACKAGED ACCORDING TO THE SAMTEC PACKAGING EFFICIENCY STANDARDS (SPES) FOUND ON WWW.SAMTEC.COM.
- 8. ATTACH LABEL -4X2 TO EACH REEL .

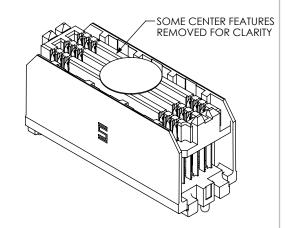


LCP, COLOR: BLACK

LCP, COLOR: BLACK

BeCu/LEAD FREE SOLDER





.XXXX: ±.0020[0.051]

PROPRIETARY NOTE THIS DOCUMENT CONTAINS CONFIDENTIAL AND MANUFACTURING, REPRODUCTION, USE, PATENT RIGHTS AND SALES RIGHTS ARE EXPRESSLY RESERVED BY SAMTEC, INC. THIS DOCUMENT SHALL NOT BE DISCLOSED. IN WHOLE OR PART, TO ANY UNAUTHORIZED PERSON OR ENTITY NOR REPRODUCED, TRANSFERRED OR INCORPORATED IN ANY OTHER PROJECT IN ANY MANNER WITHOUT THE EXPRESS WRITTEN CONSENT OF SAMTEC, INC.

SHEET SCALE: 2:1

DO NOT SCALE DRAWING

PLATING: CONTACT AREA: .000030 GOLD OVER .000100 NICKEL

REMAINDER: .000200 TIN OVER .000050 NICKEL SOLDER COMPOSITION: 95.5% TIN/3.8% SILVER/ .7% COPPER CHARGE TAIL

PHONE: 812-944-6733 FAX: 812-948-5047 e-Mail: info@SAMTEC.com code: 55322 VITA 88 MODIFIED 19 POS, 6 ROW .050 TERM ARRAY ASM

520 PARK EAST BLVD, NEW ALBANY, IN 47150

ASP-212955-02

BY: EVE L 09/24/2019 SHEET 1 OF 3

K-DOT-.325-.450-.005 4 1.0000 POLYIMIDE FILM 5 CT-ASP5763MS .01000 CONDUCTIVE POLYMER

1.0000

1.0000

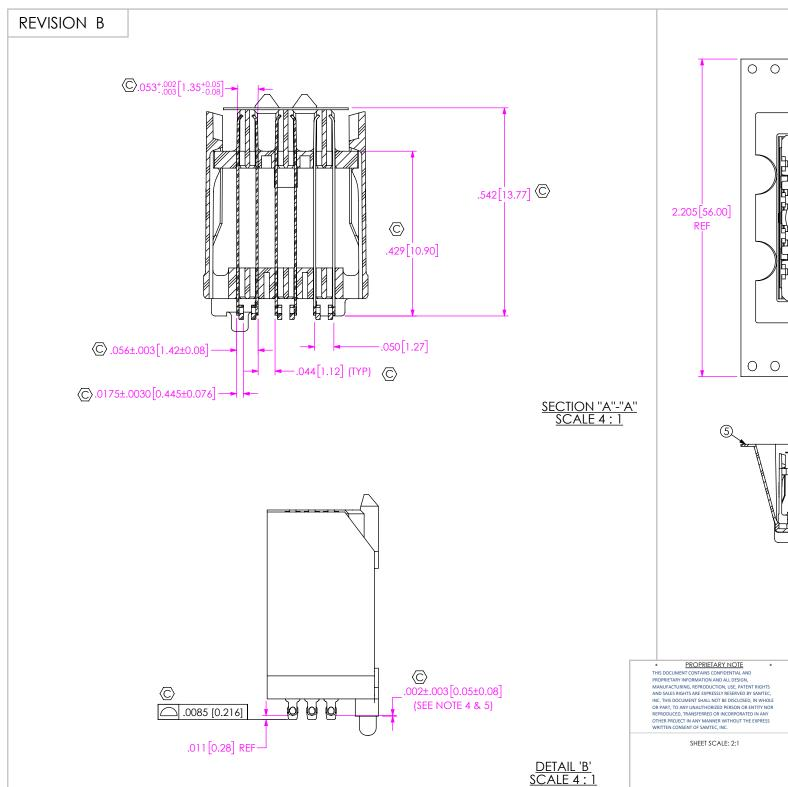
114.00

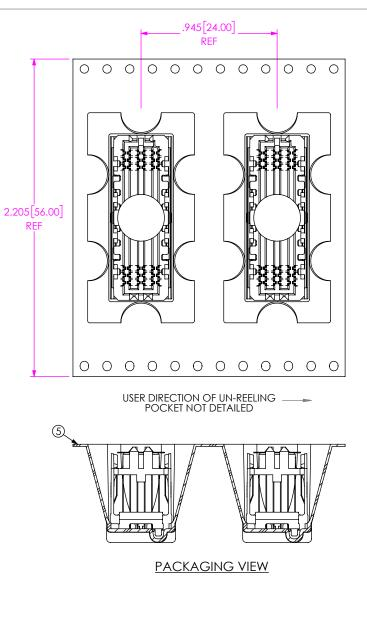
ASP-213637-01-B

ASP-213645-01-B

NEW-SUB-T-1M38-11.0-S-2

c:\enterprisevault\DWG\MISC\MKTG\ASP-212955-02-MKT.SLDDRW





samtec

520 PARK EAST BLVD, NEW ALBANY, IN 47150 PHONE: 812-944-6733 FAX: 812-948-5047 e-Mail: info@SAMTEC.com code: 55322

DESCRIPTION:

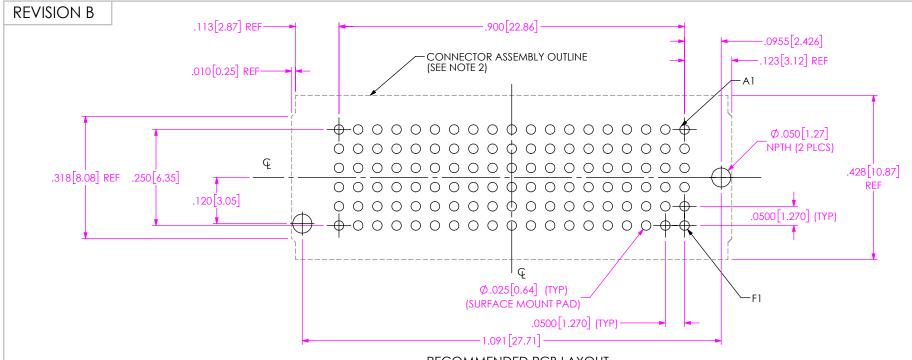
VITA 88 MODIFIED 19 POS, 6 ROW .050 TERM ARRAY ASM

VG NO

ASP-212955-02

BY: EVE L

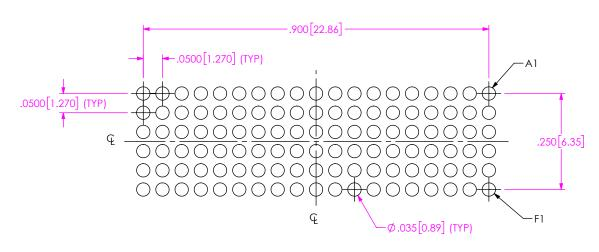
09/24/2019 SHEET 2 OF 3



RECOMMENDED PCB LAYOUT

## NOTES:

- 1. ALL DIMENSIONS ARE SYMMETRIC ABOUT THE CENTERLINE.
  2. CONNECTOR ENVELOPE DIMENSIONS, OTHER COMPONENTS
- PLACED ON PCB SHALL AVOID THIS ZONE.
- 3. SEE SUBSEQUENT SHEETS FOR STENCIL REQUIREMENTS.



RECOMMENDED STENCIL LAYOUT (ALL DIMENSIONS ARE SYMMETRIC ABOUT THE CENTERLINE)

NOTE: STENCIL TO BE .0060[0.152] THICK.

c:\enterprisevault\DWG\MISC\MKTG\ASP-212955-02-MKT.SLDDRW

\*\* PROPRIETARY NOTE

THIS DOCUMENT CONTAINS CONFIDENTIAL AND
PROPRIETARY INFORMATION AND ALL DESIGN,
MANUFACTURING, REPRODUCTION, USE, PATENT RIGHTS
AND SALES RIGHTS ARE EXPRESSLY RESERVED BY SAMITE,
(INC. THIS DOCUMENT SHALL NOT BE DISCLOSED, IN WHOLE
OR PART, TO ANY UNAUTHORIZED PERSON OR ENTITY NOR
REPRODUCED, TRANSFERRED OR HOCROPORATE IN ANY
OTHER PROJECT IN ANY MANNER WITHOUT THE EXPRESS
WRITTER CONSENS OF SAMITE, AND

samled

520 PARK EAST BLVD, NEW ALBANY, IN 47150 PHONE: 812-944-6733 FAX: 812-948-5047 e-Mail: info@SAMTEC.com code: 55322

SHEET SCALE: 2:1

DESCRIPTION:

VITA 88 MODIFIED 19 POS, 6 ROW .050 TERM ARRAY ASM

DWG NO

ASP-212955-02

BY: EVE L

09/24/2019 SHEET 3 OF 3